

### Features and Benefits

- TE cooling to -40°C
   Minimization of dark current and pixel blemish
- 1 e<sup>-</sup> read noise Lower detection limit than any CCD
- 5.5 megapixel sensor format and 6.5 µm pixels
   Extremely sharp resolution over a 22 mm field of view: Ideal for cell microscopy and astronomy
- Rolling and Global (Snapshot) shutter
   Maximum flexibility across all applications
- Rapid frame rates
   Sustained: 30 fps full frame
   Burst: 100 fps full frame
- Dual-Gain amplifiers
   Extensive dynamic range of 30,000:1 @ 30 fps
- UltraVac<sup>™</sup> •¹
   Sustained sensor protection and unequalled cooling with 5 year warranty
- ROI and pixel binning
   User-defined ROI (1 pixel granularity) and hardware binning
- Data flow monitor Innovatively manage acquisition capture rates vs data bandwidth limitations
- 4 GB on-head memory
   Acquire data bursts at frame rates faster than PC write speed
- Dynamic Baseline Clamp
   Ensures quantitative stability
- Software Exposure Events
   Rapid software notification via SDK of start / end of exposure synchronization
- iCam
   Fast exposure switching

## Vacuum cooled Scientific CMOS with 1 e<sup>-</sup> read noise - Rolling and Snapshot exposure

In a unique -40°C vacuum cooled platform, loaded with FPGA intelligence, Andor's Neo sCMOS camera is designed exclusively to drive highest possible sensitivity from this exciting and innovative new technology development.

Unlike any CMOS or CCD technology to come before it, Neo sets radical new benchmarks in its unique ability to simultaneously deliver highest specifications in sensitivity, resolution, speed, dynamic range and field-of-view: true scientific imaging, without compromise. Choice of Rolling and Global (Snapshot) exposure mechanisms ensure maximum application flexibility, the latter providing a 'freeze frame' capture capability that emulates that of an interline CCD.

## Specifications Summary <sup>2</sup>

Active pixels (W x H)	2560 x 2160 (5.5 Megapixel)
Sensor size	16.6 x 14.0 mm (21.8 mm diagonal)
Pixel size (W x H)	6.5 µm
Pixel well depth (typical)	30,000 e <sup>-</sup>
Pixel readout rate (MHz)	560, 200
Read noise (min)	1 e <sup>-</sup>
Maximum cooling	-40°C
Maximum burst frame rate	100 fps @ full frame
Readout Modes	Rolling and Snapshot shutter

## System Specifications<sup>2</sup>

Cystern Opcomoditoris		
Sensor type	Front Illuminated Scientific CMOS	
Active pixels (W x H)	2560 x 2160 (5.5 Megapixel)	
Sensor size	16.6 x 14.0 mm, 21.8 mm diagonal	
Pixel size (W x H)	6.5 μm	
Pixel readout rate (MHz)	·	x 2 sensor halves) x 2 sensor halves)
Read noise (e <sup>-</sup> ) <sup>-3</sup> 200 MHz 560 MHz	Rolling Shutter 1.0 1.3	Global Shutter 2.3 2.5
Minimum temperature air cooled *4 Minimum temperature coolant	-30°C -40°C	
Dark current, e <sup>-</sup> /pixel/sec <sup>-5</sup> @ -30°C @ -40°C		015 007
Data range	11 bit a	and 16 bit
Peak Quantum Efficiency	5	7%
Readout modes	Rolling Shutter and G	ilobal (Snapshot) Shutter
Internal memory buffer size	4 GB	
Maximum burst frame rates 2560 x 2160 (full frame) 128 x 128 ROI	98 fps Rolling Shutter, 48 fps Global (Snapshot) Shutter 1,616 fps Rolling Shutter, 706 fps Global (Snapshot) Shutter	
Pixel well depth (e <sup>-</sup> )	30,000	

## Advanced Performance Specifications<sup>2</sup>

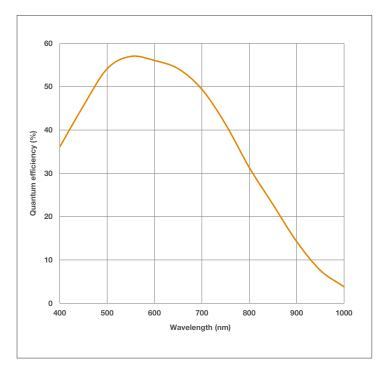
Maximum dynamic range	30,000:1	
Linearity (%, maximum) *6	Better than 99%	
MTF (Nyquist @ 555 nm)	45%	
Photon Response Non-Uniformity (PRNU)	< 0.5%	
Pixel binning	Hardware binning: 2 x 2, 3 x 3, 4 x 4, 8 x 8	
Pre-defined Region of Interest	2560 x 2160, 2048 x 2048, 1920 x 1080, 512 x 512, 128 x 128	
User defined ROI granularity	1 pixel *	
1/0	External Trigger, Fire, Fire n, Fire All, Fire Any, Arm	
Trigger modes	Internal, External, External Start, External Exposure, Software Trigger	
System Exposure Events*7	Start / End exposure (row 1), Start / End exposure (row n)	
Hardware timestamp accuracy	25 ns	
Anti-blooming factor	x 10,000	

<sup>\*</sup> Minimum ROI size possible is as follows: 16 x 12 in 11-bit mode and 12 x 12 in 16-bit mode.

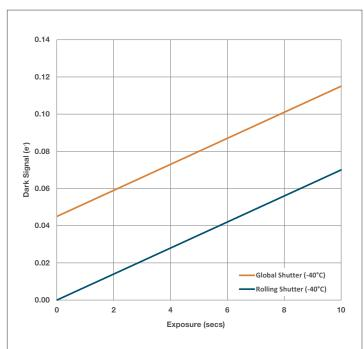
### Maximum Frame Rate Table\*

Array Size	Sustained Cameralink - 3-tap Rolling Shutter Global (Snapshot) Shutter		Burst to 4 GB Rolling Shutter	Internal Memory Global (Snapshot) Shutter		
2560 x 2160 (full frame)	30	30	98	48		
2048 x 2048	37	36	104	51		
1920 x 1080	70	69	196	96		
1392 x 1040	73	71	204	100		
512 x 512	147	142	413	199		
128 x 128	577	504	1,616	706		

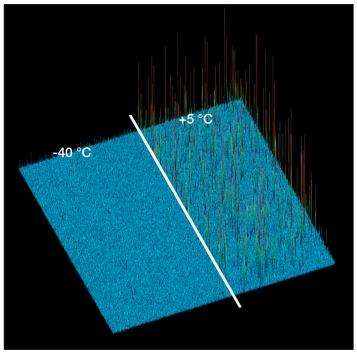
## Quantum Efficiency (QE) Curve®



# Dark Signal vs Exposure Time (Rolling and Global Shutter Modes).10

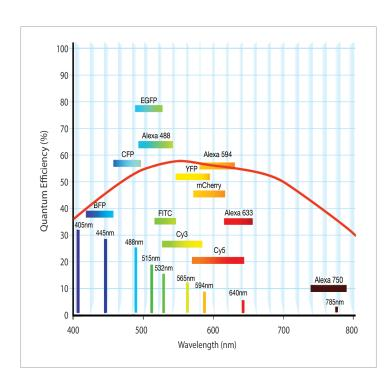


## Hot Pixels v Cooling Temperature



Comparison of hot pixel blemishes at cooling temperatures of  $+5^{\circ}$ C and  $-40^{\circ}$ C @ 1s exposure time; rolling shutter readout mode.

## QE v Fluorophore Emissions



## Creating The Optimum Product for You

How to customize the Neo:

Step 1.

Verify lens mount suitability.

Step 2.

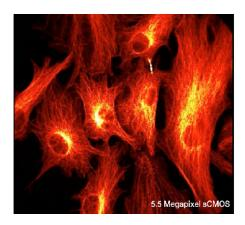
Please indicate which software you require.

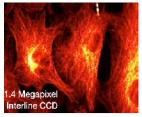
Step 3.

For compatibility, please indicate which accessories are required.

## Field of View (FoV) Comparison

Comparison of Field of View offered by 5.5 megapixel sCMOS technology and a 1.4 megapixel interline CCD.







Step 1.

Choose lens mount option

**C:** C-mount **F:** F-mount

#### Step 2.

The Neo also requires at least one of the following software options:

**Solis Imaging** A 32-bit application compatible with 64 and 32-bit Windows (XP, Vista and 7) offering rich functionality for data acquisition and processing. AndorBasic provides macro language control of data acquisition, processing, display and export.

**Andor iQ** A comprehensive multi-dimensional imaging software package. Offers tight synchronization of camera with a comprehensive range of microscopy hardware, along with comprehensive rendering and analysis functionality. Modular architecture for best price/performance package on the market. Compatible with 32-bit Windows (XP, Vista and 7).

**Andor SDK** Andor's 32-bit and 64-bit Software Developers Kit DLL allows you to control the Andor range of cameras from your own application. Available for 32-bit and 64-bit Windows (XP, Vista and 7) and Linux.

#### Step 3.

The following accessories are available:

XW-RECR Re-circulator for enhanced cooling performance

ACC-XW-CHIL-160 Oasis 160 Ultra compact chiller unit

**OA-CNAF** C-mount to Nikon F-mount adapter

**OA-COFM** C-mount to Olympus F-mount adapter

**OA-CTOT** C-mount to T-mount adapter

OA-ECAF Auto extension tubes (set of 3) for Canon AF

**OA-ECMT** Auto extension tubes (set of 3) for C-mount

OA-ENAF OA-ENAF Auto extension tubes (set of 3) for Nikon AF

ACC-ASE-02992 5 meter Cameralink connector cable.

ACC-ASE-06931 10 meter active Cameralink connector cable, including power supply.

ACC-NEOFOX-3TAP-30M 30 meter fibre-optic extender solution for use with Neo.

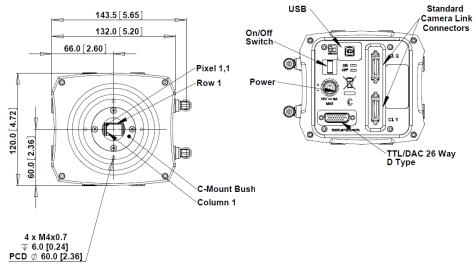
ACC-NEOFOX-3TAP-100M 100 meter fibre-optic extender solution for use with Neo.

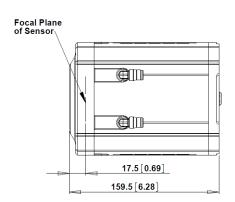
**WKST-1 WIN** PC Workstation for up to 30 fps continuous spooling to hard drives, acquiring up to 120,000 11-bit full resolution images: Dell T5500, 2.4GHz Quad Core, 4GB RAM,  $4 \times 250$ GB SSD hard drives configured in RAID 0.

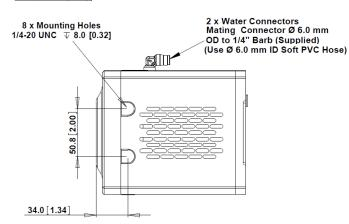
**WKST-3 WIN** PC Workstation for up to 30 fps continuous spooling to RAM, acquiring up to 5,200 11-bit full resolution images: Dell T5500, 2.4GHz Quad Core, 48GB RAM, Dell 500GB hard drive. RAMDISK utility pre-loaded.

### **Product Drawings**

Dimensions in mm [inches] Weight: 3.4 kg [7 lb 8 oz]







## Connecting to the Neo

#### **Camera Control**

Connector type: 3 meter Cameralink 3-tap (longer cable lengths available as accessories)

#### TTL / Logic

Connector type: 26 way D Type with TTL I/Os for External Trigger, Fire Pulse and Arm

Firmware updates through USB

Minimum cable clearance required at rear of camera 90 mm

#### **Regulatory Compliance**

Compliant with the requirements of the EU EMC and LV Directives through testing to EN 61326-1 and EN 61010-1  $\,$ 

External power supply PSE-approved

### 26-way D-type pinouts

20	way b type piriouts
1	External Trigger
2	Reserved
3	GND
4	Reserved
5	Reserved
6	GND
7	Reserved
8	Fire
9	AUX_OUT_1
10	Reserved
11	Reserved
13	Reserved
14	Reserved
15	Reserved
16	Reserved
17	Reserved
18	GND
19	+5V Output
20	GND
21	Reserved
22	Reserved
23	AUX_OUT_2
24	Arm
25	GND
26	GND
*Διιν	Out 1 is configurable as Eiro Eiro n Eiro All or Ei

\*Aux\_Out\_1 is configurable as Fire, Fire n, Fire All or Fire Any. Refer to the Neo hardware manual.



## Order Today

Need more information? At Andor we are committed to finding the correct solution for you. With a dedicated team of technical advisors, we are able to offer you one-to-one guidance and technical support on all Andor products. For a full listing of our regional sales offices, please see: andor.com/contact

### Our regional headquarters are:

Belfast, Northern Ireland Phone +44 (28) 9023 7126 Fax +44 (28) 9031 0792

#### **North America**

Connecticut, USA Phone +1 (860) 290 9211 Fax +1 (860) 290 9566

#### Japan

Tokyo Phone +81 (3) 3518 6488

Fax +81 (3) 3518 6489

#### China

Beijing

Phone +86 (10) 5129 4977 Fax +86 (10) 6445 5401

#### Items shipped with your camera

1x Cameralink card and 3 meter connector

1x Andor ACZ-02991: 3m Multi I/O timing cable, offering External Trigger, Arm, Fire, Aux\_Out\_1 and Aux\_Out\_2

- 1x 3m USB 2.0 cable Type A  $\rightarrow$  Type B
- 1x Power supply with mains cable
- 1x Quick launch guide
- 1x CD containing Andor user guides
- 1x Individual system performance sheet

#### **FOOTNOTES:** Specifications are subject to change without notice

- Assembled in a state-of-the-art Class 1,000 clean room facility, Andor's UltraVac™ vacuum process combines a permanent hermetic vacuum seal (no o-rings), with a stringent protocol to minimize out-gassing, including use of proprietary materials. Outgassing is the release of trapped gases that would otherwise prove highly problematic for sensor longevity.
- Figures are typical unless otherwise stated.
- Readout noise is defined as the median over the sensor area excluding any regions of blemishes. It is a combination of sensor readout noise and A/D noise.
- Specified minimum air cooled temperature assumes ambient temperature of 25°C. Specified minimum temperature with coolant assumes coolant temperature of 16°C.
- Dark current measurement is taken as a median over the sensor area excluding any regions of blemishes in
- Linearity is measured from a plot of Signal vs. Exposure Time over the full dynamic range.
- Software Exposure Events provide rapid software notification (SDK only) of the start and end of acquisition, useful for tight synchronization to moving peripheral devices e.g. Z-stage.
- Maximum speed at which the camera can acquire images at full resolution and a range of sub-array sizes. The tables present (a) frame rates which can be sustained until the limit imposed by the storage capacity; (b) frame rates achieved during burst to 4 GB on-head camera memory. Note that the write speed of hard drive and additional processing overheads can impact these figures. See technical note entitled 'Neo sCMOS Data Flow Considerations and PC Recommendations' for further detail on speed tests, PC recommendations and sustained acquisition performance.
- 9. Quantum efficiency of the sensor as measured by the sensor manufacturer.
- 10. Total darksignal in Global Shutter mode carries an additional fractional fixed 'Global Shutter Darksignal' (GSD) contribution that is imposed during readout and is therefore independent of exposure time. GSD is equal to 0.11 e<sup>-</sup> @ -30°C; 0.045 e<sup>-</sup> @ -40°C. Darksignal for a given exposure time in Global Shutter mode is thus calculated by (dark current x exposure) + GSD. GSD represents the offset between the two curves shown for -40°C.

#### **Recommended Computer Requirements:**

- 2.4 GHz Quad Core
- 4GB RAM (increase RAM if to be used for continuous data spooling) Hard Drive:
- Minimum 250 MB/s continuous write speed PCI Express x4 or greater
- Windows (XP, Vista or 7) or Linux
- See technical note entitled: 'Andor sCMOS Data Flow Considerations and PC Recommendations'
- Note: Andor supply PC workstations for Neo, see page 4

#### **Operating and Storage Conditions**

- Operating Temperature: 0°C to 40°C ambient
- · Relative Humidity: <70% (non-condensing)
- Storage Temperature: -25°C to 55°C

#### **Power Requirements**

• 110 - 240 VAC, 50 - 60 Hz







μManager















Windows is a registered trademark of Microsoft Corporation Project part financed by the European Regional Development Fund under the European Sustainable Competitiveness Programme for Northern Ireland.

LNeoSS 0313 R1